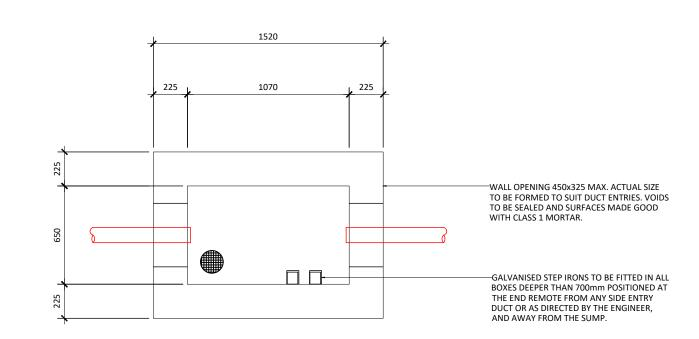
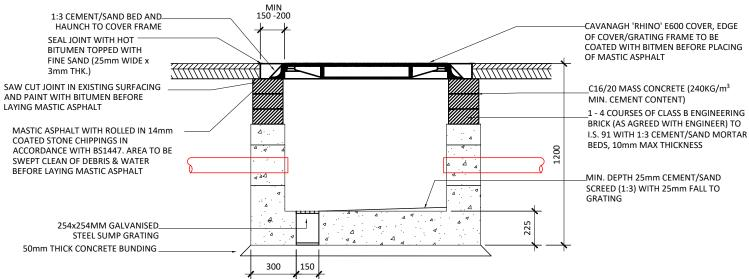
NOTES:

- This drawing is to be read in conjunction with relevant drawings, specifications and reports.
- Dimensions are in millimetres, unless noted otherwise.
- Drawings are not to be scaled use figured dimensions only.




Plan View - Typical Communications Chamber

SCALE 1:25



Section Through Typical Communications Chamber

SCALE 1:25



ment	Initials:	De

ISSUE/REVISION			
02	25.06.19	Issued for Planning	
01	12.03.19	Issued for Information	
00	06.03.19	Issued for Information	
I/R	DATE	DESCRIPTION	